

WILDPEAK HT01

Superb dry handling, responsive wet braking

The WILDPEAK H/T offers a combination of superb dry handling and responsive wet braking on all roadway surfaces. Falken has optimised traction and control through the combination of a non-directional tread pattern, high-tension casing ply and stiff wide steel belts in order to provide stability and comfort for 4x4s and SUVs alike, whatever the season.


With excellent value from its long lasting tread and optimal ride comfort, the WILDPEAK H/T leaves the competition in the dust.



FEATURES

SYMMETRIC NON-DIRECTIONAL FIVE-RIB TREAD DESIGN >


Provides optimal handling stability and comfort while allowing cross-rotation patterns to fight irregular wear.



VARIABLE-PITCH SHOULDER DESIGN > Provides exceptional all-season performance while reducing tyre noise.




< MULTI-WAVE LATERAL SIPES Enhance wet traction and increase all-season performance.



< FOUR LARGE CIRCUMFERENTIAL STRAIGHT GROOVES

Effectively evacuate water and significantly enhance hydroplaning resistance for enhanced wet handling.







WILDPEAK HT01 - HIGHWAY TERRAIN

RIM INCH	T4U CODE	SIZE	LOAD INDEX / Speed rating	DESCRIPTION
15"	304713	225/75R15	1028	Highway Terrain
16"	327050	215/70R16	1008	Highway Terrain
	327231	235/70R16	1068	Highway Terrain
	327159	245/70R16	111T	Highway Terrain
	327236	255/70R16	1118	Highway Terrain
	325575	265/70R16	1128	Highway Terrain
17"	328104	225/60R17	99T	Highway Terrain, OEM Jeep Compass
	325574	245/65R17	1078	Highway Terrain
	325577	265/65R17	1128	Highway Terrain
18"	326277	265/60R18	110H	Highway Terrain



